



FIRE RATED SYSTEMS

| INTRODUCTION | 2 |
|---|----|
| FIRE PROTECTION | 4 |
| TABLE OF AVAILABLE SYSTEMS AND TYPOLOGIES | 8 |
| M84FR | 10 |
| SECTIONS | 12 |
| S77FR | 20 |
| SECTIONS | 22 |
| M50FR / M7FR | 24 |
| SECTIONS | 26 |



FIRE RATED SYSTEMS

Alumil range is enriched with a new product category, **Fire Rated Systems** which are compliant with European Standards and Directives concerning fire resistance.

Fire Rated Systems offer various solutions, including tilt and turn windows, both internal and external partitions with doors and façade options such as stick curtain wall system. Fire Rated systems, in addition to interfacing with each other, they can also combine with all ALUMIL's products providing a holistic approach to a project.

ALUMIL's Fire Rated Systems are fully certified by notified laboratories across Europe, meeting most of the fire resistant projects specifications.

FIRE RATED SYSTEMS

FIRE PROTECTION

The definition of Fire
Protection of a building
refers to its ability to detect...

withstand, prevent, and reduce any damage caused by unexpected and uncontrolled fire, in lives and property.

There are in fact two types of fire protection: Active Fire Protection (AFP) and Passive Fire Protection (PFP). One type of protection must not be chosen over the other. On the contrary, both AFP and PFP must be used together for full fire protection.



Elements of Active Fire Protection (AFP)

- Fire extinguishers
- Fire sprinkler systems
- Standpipe systems

Elements of Passive Fire Protection (PFP)

- · Fire doors.
- Fire-resistant walls, floors, ceilings, and ducts.
- Firestopping materials, designed to maintain the fireproofing of a wall or floor assembly, allowing it to impede the spread of fire and smoke
- Fire-resistant epoxy coatings.
- Protection for vital equipment such as oil or gas canisters, first-aid boxes, and anything that contains volatile materials.

// FIRE RATED **SYSTEMS**

A Fire Rated System is a component of Passive Fire Protection,

and its main philosophy is to reduce the spread of fire and smoke between separate compartments of a structure and to enable safe egress from a building.



Classification of Fire Rated Systems

Fire Rated Systems classification is a concatenation of two components:

- The first component refers to the combination of features that the fire rated door holds when exposed to temperatures reached in a fire. This first part could have 3 values: E, EW and EI (where: E = Integrity, W=Radiation and I = Insulation_
- The second component refers to the time period during which the fire rated door holds the aforementioned features. Most common values, usually seen in this second part are 30, 60, 90.

| CLASSIFICATION EXAMPLE | COMBINATION OF FEATURES | TIME PERIOD (MIN) | |
|---------------------------|----------------------------|----------------------|--|
| E60 | Integrity | 60 | |
| EW30 | Integrity & Radiation | 30 | |
| EI90 | Integrity & Insulation | 90 | |

FIRE PROTECTION

EW-Integrity and Radiation

Radiation maintains the same performance

as Integrity - resisting flames and smoke

when exposed to fire on one side. However,

it will also prevent some of the heat

from transferring from the heated

side to the non-heated side.



E-Integrity

Integrity represents how long the door and its components can prevent the passage of flames and hot gases from the heated side of the door to the non-heated side.















EI-Integrity and Insulation

Insulation offers the highest level of protection from fire. Maintaining the same performance as Integrity, **Insulation** also prevents any heat transferring from the heated side to the nonheated side.











The performance of a **Fire Rated System** is heavily dependent on profiles, accessories and fireproof glass that interface with each other providing a fire resistant product.

ALUMIL's fire rated systems are certified according to **EN16034:2016** and classified according to EN13501-2

Collaborating testing and certification Laborratories.















TABLE OF AVAILABLE

SYSTEMS AND TYPOLOGIES

| Туроlоду | Classification Type | Use Type | Glass Type | Max Leaf Dimensions WxH | Max Fanlight Glass Dimensions WxH | Max Side Glass Fixed Panel WxH |
|----------|------------------------|-------------------|---------------|-------------------------------|---|--------------------------------------|
| M84FR | | | | | | |
| | El6O | Internal/External | AGC/Pyroguard | 1205x2500 | | |
| | El6O | Internal/External | AGC/Pyroguard | 1205x2500 | | |
| | El6O | Internal/External | AGC/Pyroguard | 1205x2500 | | |
| | El6O | Internal/External | AGC/Pyroguard | 1205x2500 | | |
| | EI6O | Internal/External | AGC/Pyroguard | 1205x2500 | 2679x762 | |
| | El6O | Internal/External | AGC/Pyroguard | 1205x2500 | | 1406x2452 |
| | El6O | Internal/External | AGC/Pyroguard | 1205x2500 | 2679x762 | 1406x2452 |
| | El60 | Internal/External | AGC/Pyroguard | 1205x2500 | 2679x762 | |

//lumil > FIRE RATED

SYSTEMS

| Typology | Classification Type | Use Type | Glass Type | Max Leaf Dimensions WxH (mm) | Max Fanlight Glass Dimensions WxH (mm) | Max Side Glass Fixed Panel WxH (mm) |
|----------|------------------------|-------------------|---------------|------------------------------------|--|---|
| M84FR | | | | | | |
| | EI6O | Internal/External | AGC/Pyroguard | 1205x2500 | 2009x920 | |
| | EI6O | Internal/External | AGC/Pyroguard | 1205x2500 | 2679x762 | 1406x2452 |
| | EI6O | Internal/External | AGC/Pyroguard | | 1500x2500 | 2265x1500 |
| M7FR | | | | | | |
| | EI60 | External | Pyroguard | Width ≤2000 Height ≤ 3000 | | |
| M50FR | | | | | | |
| | EI30 | External | AGC | Width ≤1452 Height ≤ 3204 | | |
| S77FR | | | | | | |
| | El3O | External | AGC | 1040x2140 | | |
| | EI3O | External | AGC | 1040x2140 | | |



SYSTEM M84FR

M84FR is a hinged insulated system that offers fire resistance to EI60 & EI90 classification. The system can be used for both internal and external use and its range can support single and for both interior and exterior doors in combination with fixed partition walls.

In addition to that, M84FR has been certified to EI90

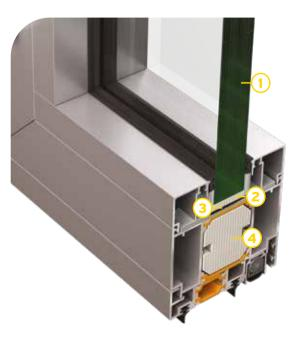
classification for fixed typologies available for external use. The performance of M84FR is achieved by using appropriate fireproof components combined with profiles and accessories. This variety of configurations can satisfy the majority of demand including even the most complicated typologies.

Product characteristics

- Basic system depth 84 mm.
- High thermal insulation thanks to 38 mm width polyamides.
- Use of the same profile both for frame and sash.
- Frame/sash width 68 mm.
- Visible frame/sash sightline 140 mm.
- Available solution with or without threshold.
- Available in various types of fireproof glass.
- Extensive range of accessories from locks to handles and panic bars.

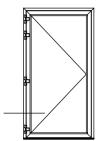


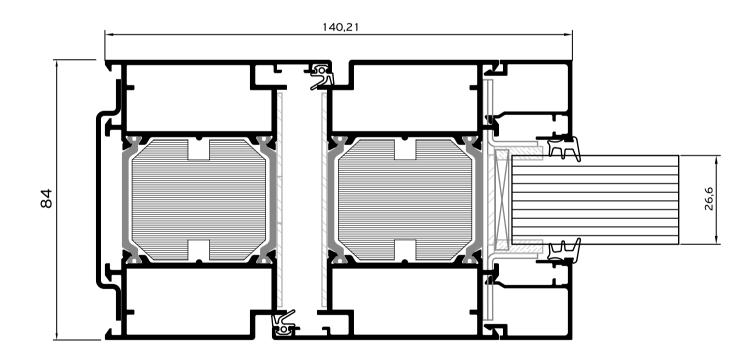




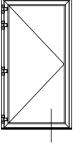
- Fireproof glass
- 2. Fireproof setting block
- 3. Intumescent tape
- 4. Cooling material

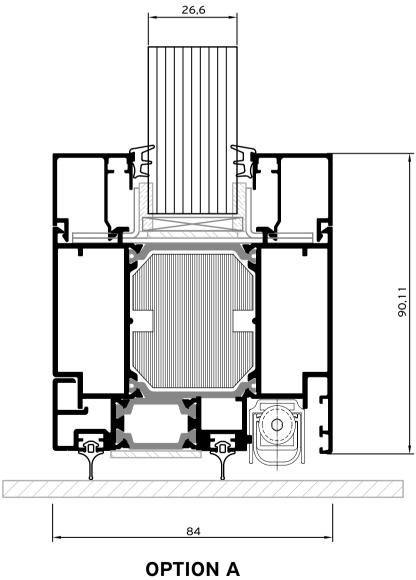
//lumil > FIRE RATED SYSTEMS





M84FR

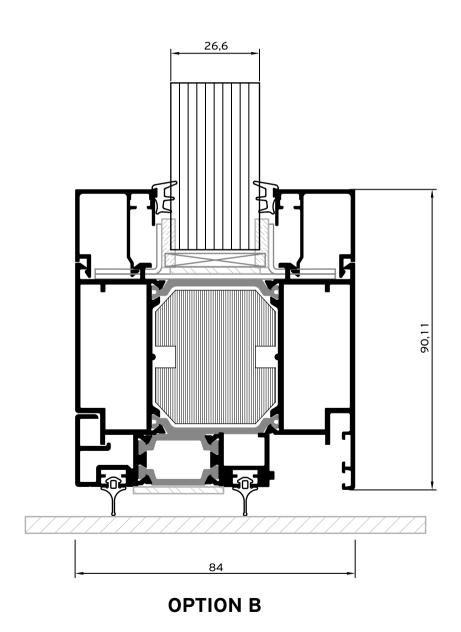




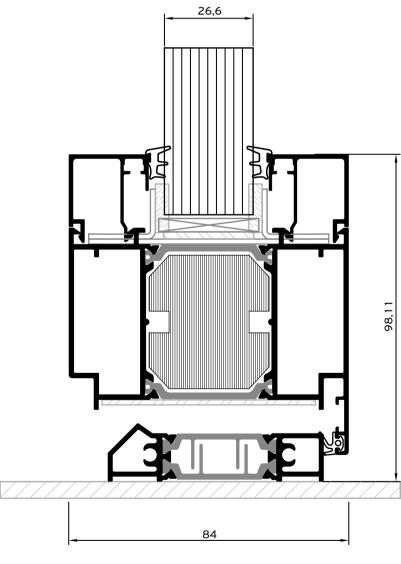








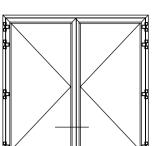


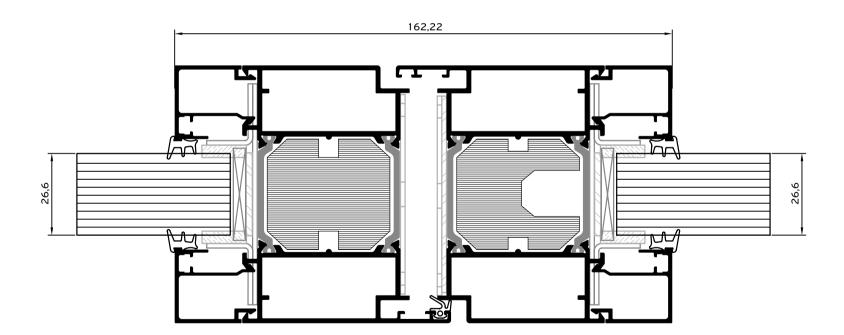


OPTION C

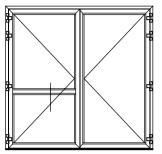
∕lumil > FIRE RATED SYSTEMS

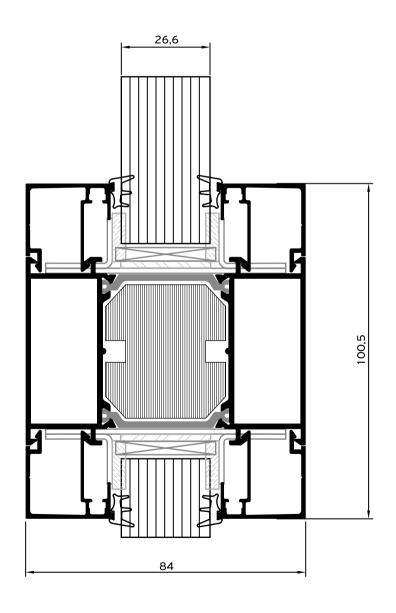






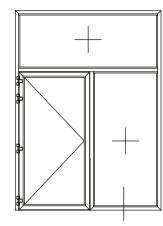


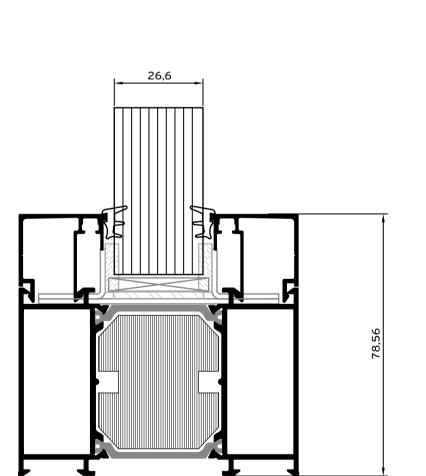


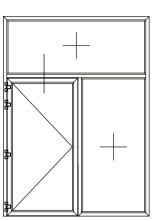


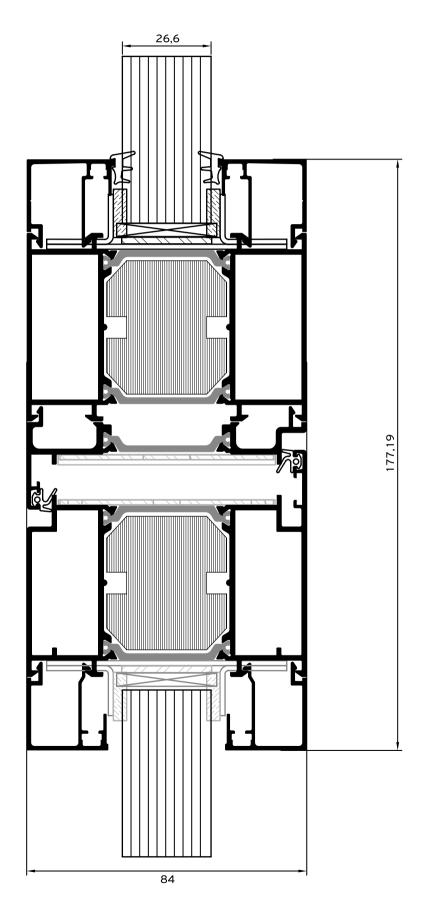
∕lumil > FIRE RATED SYSTEMS

M84FR









S77FR

SYSTEM





S77FR is a hinged insulated system that offers fire resistance to EI3O classification.

The system is based on profiles and accessories of S77 combined with appropriate fireproof components and fireproof glass.

S77FR can be either used for internal or external use and provides all advantages of a high end casement system accompanied with the attributes of a fire resistant system.

Product characteristics

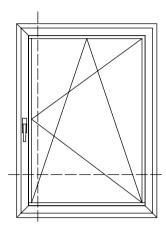
- Basic system depth 77 mm.
- High thermal insulation thanks to 30 mm width polyamides.
- Use of S77 profiles.
- Visible frame/sash sightline 103 mm.
- Max dimensions 1100 x 2160 mm.

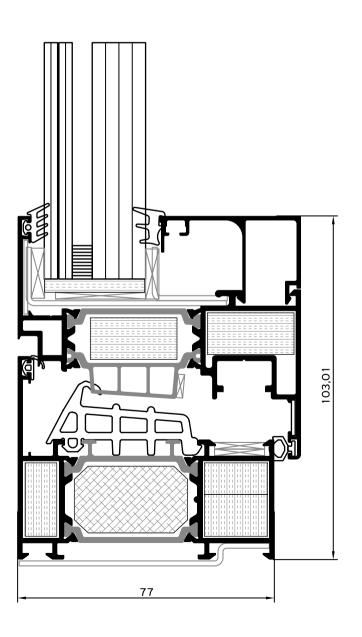
- Fireproof glass
- 2. Fireproof setting block
- Intumescent tape
- 4. Cooling material

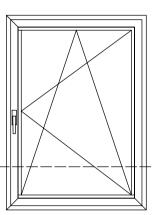


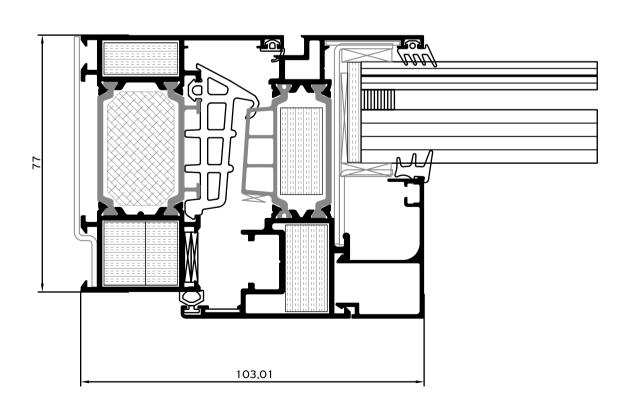
∕lumil > FIRE RATED SYSTEMS

S77FR












ALUMIL has enriched its product portfolio with fireproof Curtain Wall systems.

The range consists of two different Curtain Wall Systems depending on fire proof classification:

- M50 EI30 offering 30 minutes fire protection
- M7 EI6O offering 60 minutes fire protection



SYSTEM

M50FR / M7FR

Product characteristics M50 EI30

- Basic system width 50mm
- Flat interior appearance thanks to same mullion and transom profile.
- Available mullion and transom depth 105-175 mm.
- Available mullion and transom Moment of Inertia 124-433 cm⁴.
- max glass dimensions: width ≤1452mm height ≤ 3204mm
- Compatible with both fireproof glass and aluminium panels.

Fire resistance of M50FR is achieved by using a special reinforcement profile both in mullion and transom chamber, filled round with cooling material. Intumescent tape is placed in the sides of isolator and glazing holder. Under high temperature, tape is expanding and fills the space in the area of the façade.



Product characteristics M7 EI60

- Basic system width 50mm
- Available mullion depth 142-267mm
- Available mullion Moment of Inertia 193-1475 cm4.
- · Available transom depth 141-266 mm.
- Available transom Moment of Inertia 176-974 cm4.
- max glass dimensions: width ≤2000mm height ≤ 3000mm
- Compatible with both fireproof glass and aluminium panels.

In addition to all fireproof accessories and profiles that are used in M50 EI3O, a steel reinforcement is used, providing 60 minutes fire resistance.

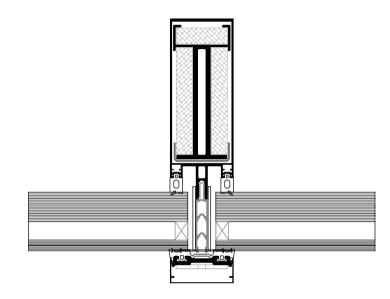


- . Fireproof Glass
- 2. Reinforcement profile
- 3. Steel Reinforcement
- 4. Cooling material
- Intumescent tape

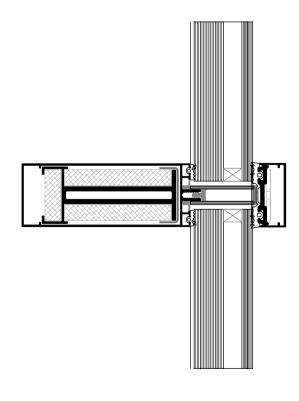
M50FR / M7FR

✓ FIRE RATEDSYSTEMS

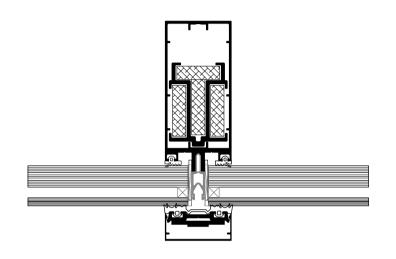
MULLION CROSS SECTION M7 EI60



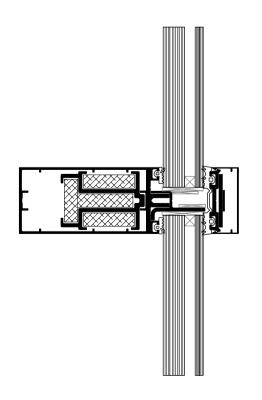
TRANSOM CROSS SECTION M7 EI60



MULLION CROSS SECTION M50 EI30



TRANSOM CROSS SECTION M50 EI30



www.alumil.com



ALUMIL HEAD OFFICES & SHOWROOM - THESSALONIKI

Gogousi 8, Efkarpia Thessaloniki - GR 56429 TEL.: +30 2313011000 FAX.: +30 231692473 E-MAIL.: info@alumil.com

ALUMIL HEADQUARTERS

Kilkis Industrial Area Kilkis - GR 61100

TEL.: +30 23410 79300 FAX.: +30 23410 71988 E-MAIL.: info@alumil.com



















